Drug repurposing of HNMT inhibitors and their evaluation in a scopolamine-induced amnesia model

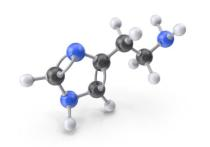


PhD. Maricarmen Hernández Rodríguez

Cell Culture Laboratory

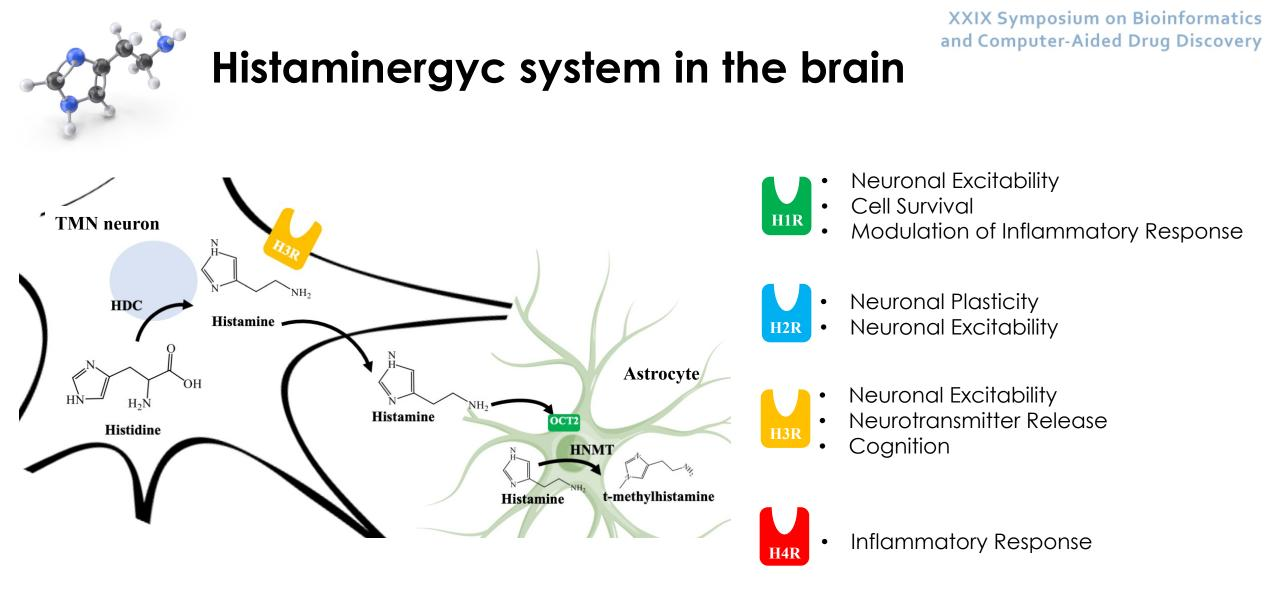
Escuela Superior de Medicina-Instituto Politécnico Nacional Mexico city

dra.hernandez.ipn@gmail.com



Histamine in the brain

- Histamine is involved in many essential physiological processes such as the regulation of the sleep-wake cycle, learning, memory, stress responses, etc.
- Lower activity of the histaminergic system has been associated with neurological disorders
 - Alzheimer's disease
 - Narcolepsy
 - Tourette's syndrome
 - Depression

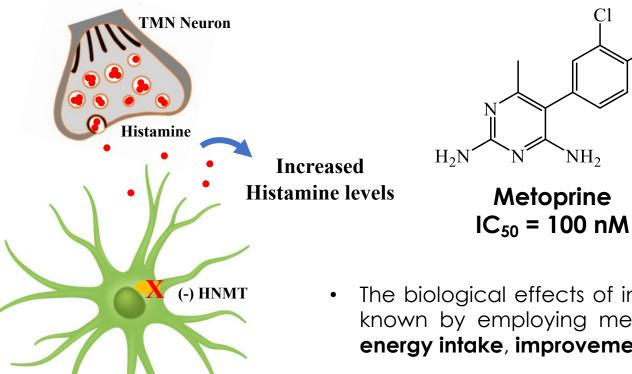


> Metoprine administered at 10 mg/kg to Wistar rats can increase histamine

> brain levels, being the highest 5 hr

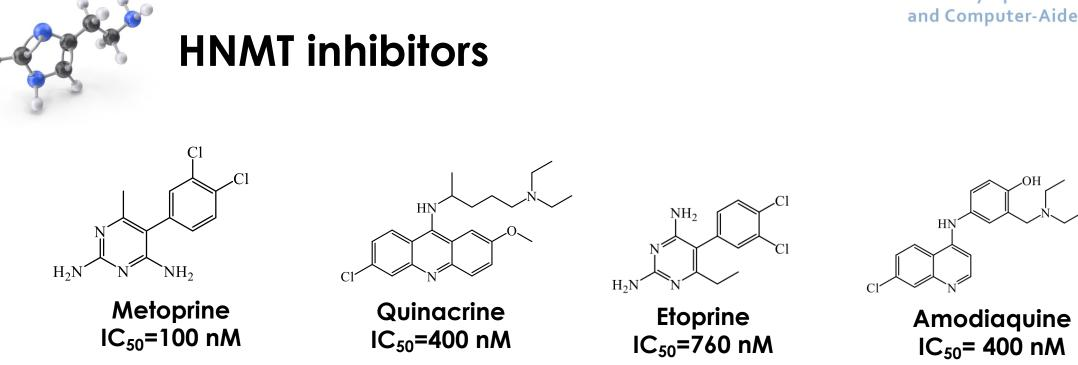
after administration.

Increasing histamine levels by HNMT inhibition



- The biological effects of increasing histamine levels in the brain have been known by employing metoprine, such as **antinociception**, **suppression of energy intake**, **improvement of cognitive function**, etc.
- The beneficial effects in cognitive performance by metoprine have been demonstrated in a mouse model of amnesia induced by scopolamine. Interestingly this beneficial effect was reverted by a blockade of H1R.

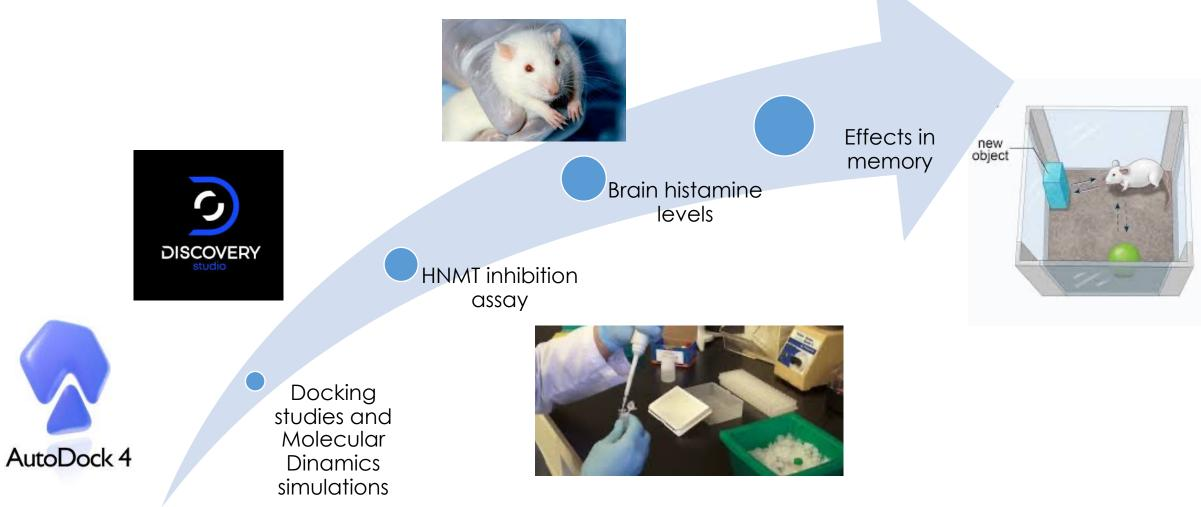
Astrocytes



A small number of molecules have been identified as HNMT inhibitors. Furthermore, only a few of them have been studied due to their poor penetration into the blood-brain barrier or due to their toxic effects.



Repurposing HNMT inhibitors





Virtual Screening of Compound against HNMT

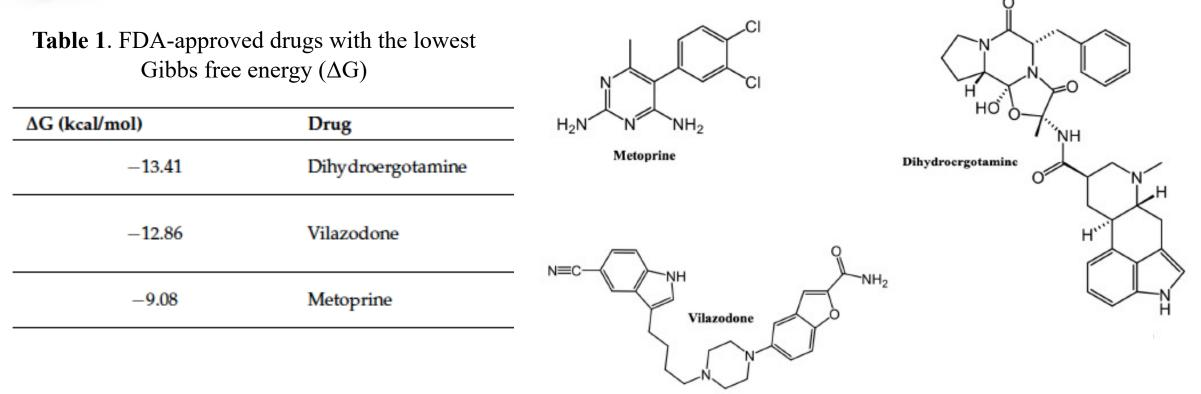
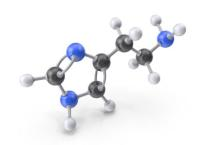


Figure 1. Structure of selected compounds

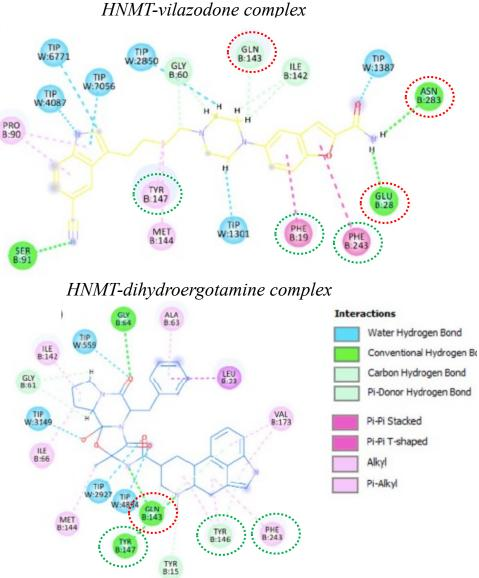


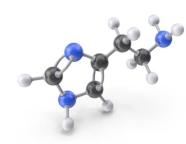
Evaluation of Interactions with the Histamine-Binding Site of HNMT by MD Simulations

Table 2. Theoretical free energy of binding to the HNMT enzyme of dihydroergotamine, vilazodone, and metoprine obtained by MD simulations.

Complex	∆G _{bind} [kcal/mol]
Dihydroergotamine	-55.45
Vilazodone	-89.42
Metoprine	-98.61

Figure 2. Interactions of the selected compounds with HNMT were obtained by 50 ns of MD simulations. A)Vilazodone–HNMT complex; non-bonding interactions B) Dihydroergotamine–HNMT complex; and non-bonding interactions.



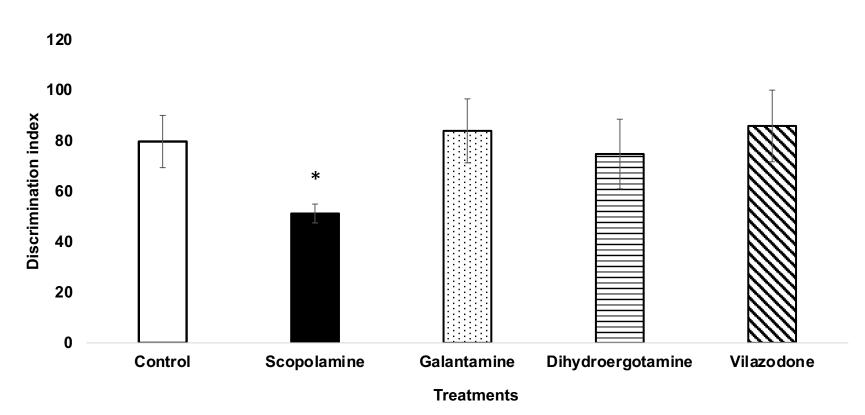


HNMT inhibition assay and brain histamine levels

20.00 18.00 **Table 3**. Inhibition of HNMT 16.00 Compound IC₅₀ 14.00 Metoprine 66 nM ng/g tejido 12.00 Vilazodone 45.01 μM 10.00 72.89 μM Dihydroergotamine 8.00 6.00 Mera Jimenéz E, et al, 2023. 4.00 2.00 0.00 Saline Vilazodone Metoprine Dihydroergotamine

Figure 3. Histamine levels in the hippocampus of Wistar rats treated with, dihydroergotamine and vilazodone. Rats were administered intraperitoneally with saline solution (2 ml/Kg), metoprine (10 mg/Kg), dihydroergotamine (1 mg/Kg) and vilazodone (4 mg/Kg). After 3 hours, rats were sacrificed, and the histamine brain levels were determined employing a colorimetric competitive-ELISA kit. The concentration of histamine in the samples is then determined by comparing the O.D. at 450 nm with the standard curve. Data are expressed as Mean \pm SEM, n = 3 and statistical analysis by one-way ANOVA *P < 0.05.





Effects in memory

Figure 4. Effects of dihydroergotamine and vilazodone on behavioral analysis for NOR in a scopolamine-induced amnesia model. In trials separated by 180 min, the discrimination index is similar for all the groups, except for scopolamine, which showed a decrease in the percentage of recognition index. Data are expressed as Mean \pm SEM, n = 5 and statistical analysis by one-way ANOVA *P < 0.05.



- Drug repurposing of HNMT was achieved by employing computational studies.
- HNMT inhibitory effect of vilazodone and dihydroergotamine by in vitro assay was demonstrated.
- Vilazodone and dihydroergotamine increases histamine brain levels and improve memory

in the NOR paradigm in the scopolamine-induced amnesia model.

Research Team



PhD Elvia Mera Jimenéz ESM-IPN México



PhD Teresa Zołek Medical University of Warsaw Poland



PhD María Inés Nicolas Vazquez FESC-UNAM México



PhD René Miranda Ruvalcaba FESC-UNAM México



Paola Gabriela Hernández Pérez Student-TESH México



Luis Gerardo Oliva Ramírez Student-TESH México





CONSEJO NACIONAL DE HUMANIDADES CIENCIAS Y TECNOLOGÍAS

Funding

Grant number 320862



Grant numbers 20227029, 20231144 and 20230708

